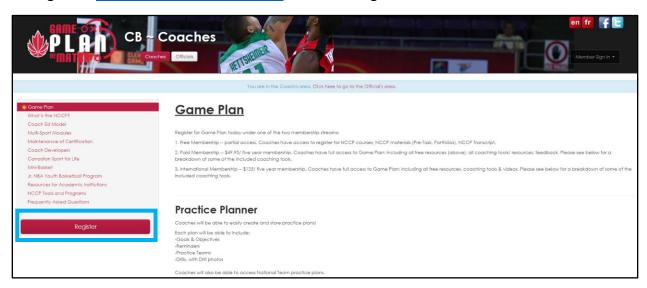
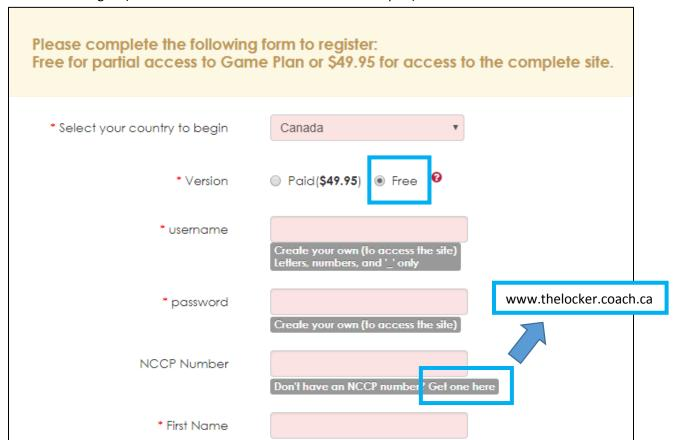
How To: Register for a Course

1. Log on to www.gameplanbasketball.ca and click "Register"



Select "Canada" as your country and you will be redirected to a registration page. Select the "Free" version and create you own Username and Password. You must have an NCCP number so get one before doing so (click on "Get one here" and refer the NCCP pdf.)

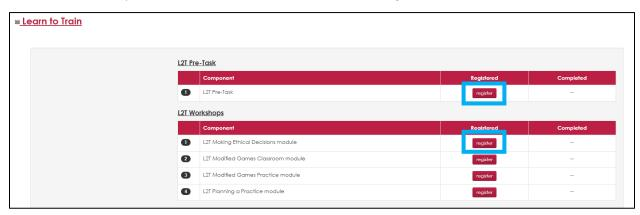


- 3. Once you've entered all your information, click "Continue". You will receive a confirmation email with your details.
- 4. You will be redirected to your default login page where you can see your certifications and register for courses.

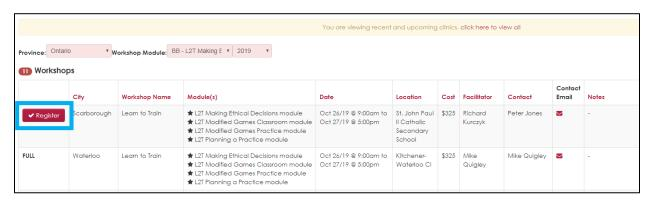


5. Scroll down to the Certification in which you wish to register for (ex. Learn to Train). Register and complete for the Pre-Task Module. Then click "Register" under any of the Workshop component.

(note: you must finish the Pre-Task Module first in order to Register for the Train to Train course)



6. You will then be redirected to a page with all the available courses. Scroll to find the one you wish to attend and click "Register".



7. Click "Register with Credit Card" and proceed with the PayPal Payment.

